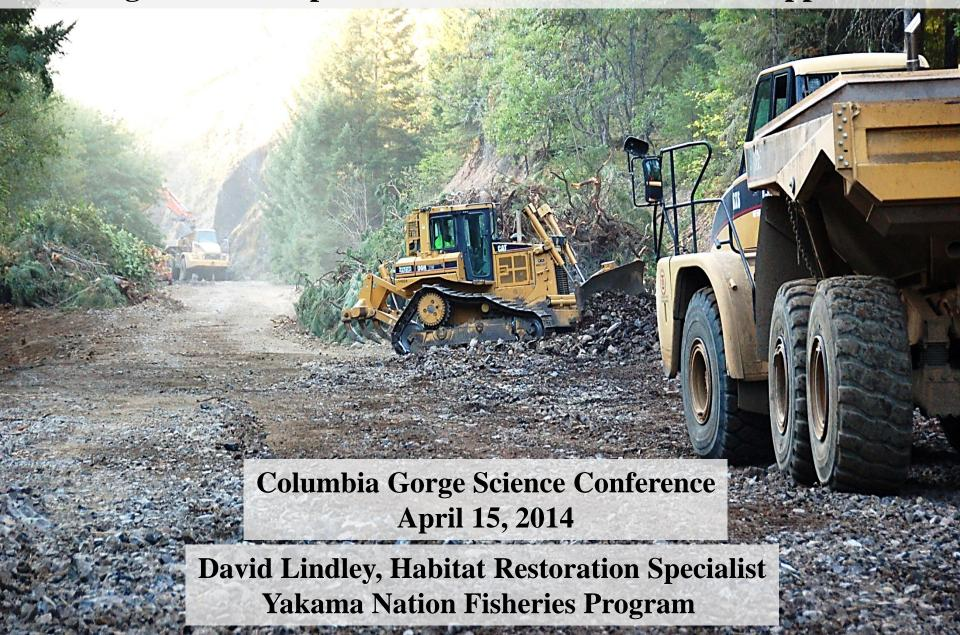
# Proactive Contract Management Through the Development of a Customized Software Application

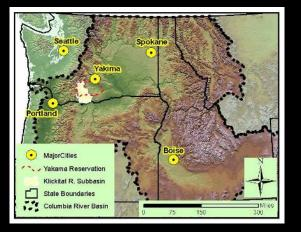


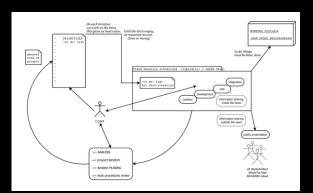





**RISK** = intentional interaction with uncertainty

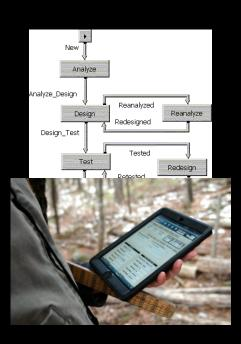
## **KWEP**











## **Bid Schedule**

| <u>Lump-Sum Items</u>  |             |                            |                     | Ñ                               |
|--|-------------|----------------------------|---------------------|---------------------------------|
| Item   | Unit        | Quantity                   | Unit Rate (\$)      | Total Cost<br>(\$)              |
| Mobilization ( to activate all labor, equipment, and materials available for project)  | Lump<br>sum | n/a                        | n/a                 | \$20,000.00                     |
| Demobilization (to remove and/or deactivate all labor, equipment, and materials associated with project)   | Lump<br>sum | n/a                        | n/a                 | \$10,000.00                     |
| · · · · · ·  |             |                            |                     |                                 |
| Hourly Rates for Labor and Equipment:  | 1           |                            |                     |                                 |
| Item   |             | Estimated Quantity (Hours) | Hourly<br>Rate (\$) | Total<br>Estimated<br>Cost (\$) |
| Track Mounted Excavator #1   |             | 80                         | \$140.00            | \$11,200.00                     |
| Track Mounted Excavator #2   |             | 60                         | \$155.00            | \$9,300.00                      |
| Dump Truck #1  |             | 50                         | \$115.00            | \$5,750.00                      |
| Dump Truck #2  |             | 50                         | \$115.00            | \$5,750.00                      |
| Dozer or Skidder (Specify)   |             | 40                         | \$120.00            | \$4,800.00                      |
| Loader or backhoe  |             | -4                         | \$105.00            |                                 |
| The Control of the Co |             |                            |                     |                                 |
| Labor (e.g. falling, bucking, and limbing trees, ca implementing erosion control, seeding, etc)  | bling,      | 40                         | \$75.00             | \$3,000.00                      |
| Water Truck (contingency)  |             |                            | \$115.00            |                                 |
| Log Truck (contingency)  |             | 112                        | \$115.00            |                                 |
| Other (specify) Log Loader   |             |                            | \$140.00            |                                 |

### **Contract Exhibits**

#### Hourly Rates and Budget for Labor and Equipment:

(Specifications in Exhibit A Major Equipment - Mandatory )

|       |  | Owner-    |           |             |
|-------|--|-----------|-----------|-------------|
|       |  | Estimated |           |             |
|       |  | Quantity  | Hourly    | Total Cost  |
| Item# | Item   | (Hours)   | Rate (\$) | (\$)        |
| 1     | Track Mounted Excavator #1                       | 100       | \$140.00  | \$14,000.00 |
| 2     | Track Mounted Excavator #2                       | 70        | \$155.00  | \$10,850.00 |
| 3     | Bulldozer with grapples                          | 40        | \$120.00  | \$4,800.00  |
| 4     | Articulated dump truck #1                        | 60        | \$115.00  | \$6,900.00  |
| 5     | Articulated dump truck #2                        | 60        | \$115.00  | \$6,900.00  |
| 6     | Water Truck                                      | 20        | \$115.00  | \$2,300.00  |
| 7     | Skid Steer                                       | 30        | \$125.00  | \$3,750.00  |
| 8     | Log Truck  | 70        | \$115.00  | \$8,050.00  |
|       | Construction Laborer (general laborer capable of | 40        | \$75.00   | \$3,000.00  |
|       | falling, bucking, and limbing trees, cabling,    |           |           |             |
| 9     | implementing erosion control, seeding, etc)      |           |           |             |
|       | Total  |           |           | \$60,550.00 |

#### Rates for Contingency Items:

(specifications in Exhibit A Major Equipment - Contingency, Construction and Sequencing)

|        |                             | Owner-    |              | T-4-LC4     |
|--------|-----------------------------|-----------|--------------|-------------|
|        |                             | Estimated |              | Total Cost  |
| Item # | Item                        | Quantity  | Rate (\$)    | (\$)        |
| 10     | Front-End Loader*           | -         | \$105.00/hr  | ı           |
| 11     | Stream Bed Stone II (yard)* | 200       | \$55.10/yard | \$11,020.00 |
| 12     | Second Mobilization*        | 1         | \$1,000.00   | \$1,000.00  |
|        | Total                       |           |              | \$12,020.00 |

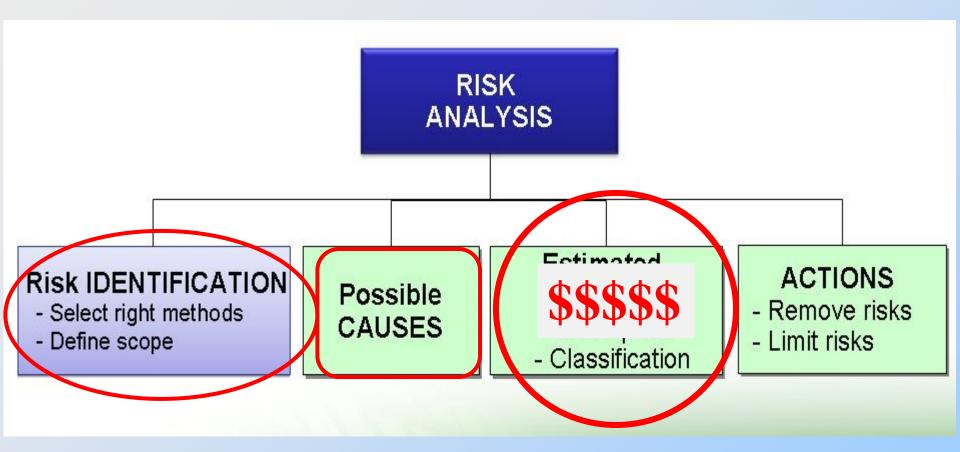
<sup>\*</sup>Need and quantity to be determined solely by OWNER.

Fifteen percent (15%) of the amount billed shall be retained until a FINAL RELEASE has been signed by the CONTRACTOR and delivered to the OWNER and all reclamation/restoration has been completed as outlined above.

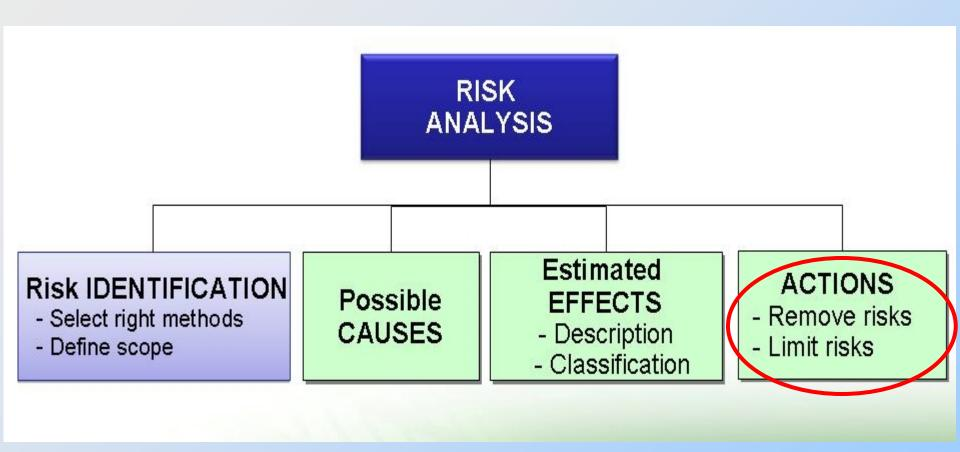
encroachment by miling the bottom. I didn't have a plan/profile sneet for this reach today so I didn't set up the laser down there.

## **Master Excel Spreadsheet**

| Page Pa<br>Layout F      |                        | Custom Full<br>Views Screen | Ruler Gridlines   | Formula Bar<br>Headings | Zoom 100%    |                 | New Arrang<br>Vindow All | ge Freeze<br>Panes v | Hide 📑  | View Side by Side<br>Synchronous Scrolli<br>Reset Window Posi |          | Save<br>Vorkspace | Switch<br>Windows | Macro | _     |       |       |          |             |   |           |    |   |
|--------------------------|------------------------|-----------------------------|-------------------|-------------------------|--------------|-----------------|--------------------------|----------------------|---------|---|----------|-------------------|-------------------|-------|-------|-------|-------|----------|-------------|---|-----------|----|---|
|                          | rkbook View:           |                             | Shov              | N                       | Zoom         |                 |                          |                      |         | Vindow  |          |                   |                   | Macro | os    |       |       |          |             |   |           |    |   |
| D12                      | <b>-</b> (             | f <sub>x</sub>              |                   |                         |              |                 |                          |                      |         |   |          |                   |                   |       |       |       |       |          |             |   |           |    |   |
| А                        | В                      | C [                         | ) E F             | G                       | H I J        | K               | L M                      | N O F                | Q       | F S 1   | U        | V W X             | ( Y Z             | AA P  | AC A  | AE A  | AG    | A AI A   | AK          | AL A  | AM AN     | AO |   |
|                          | Ph                     | ase 2 - Constr              | ruction           |                         |              |                 |                          |                      |         |   |          |                   |                   |       |       |       |       |          |             |   |           |    |   |
|                          |                        | Link-Belt 210               | Link-Belt<br>4300 | Cat D-4                 | Water Truck  | Dump            | Backhoe<br>416           | Skid-Steer           | Skidder | Log Truck #1  |          |                   |                   | L     | Labor |       |       |          |             |   |           |    | H |
| Date                     | Day -                  | Hours Worked                |                   | Hours                   | Hours Worked | Trucks<br>Hours | Hours                    | (tracked)<br>Hours   | Hours   | Kenworth Hours Worked   | Tim      |                   | Harve             | Matt  | Joe   | Ivan  |       | Jasonimi | Labor Total | Work Per  | ormed     |    |   |
| 9/9/2013                 | Monday                 |                             |                   | ₩orked                  |              | Worked          | Worked                   | Worked               |         |   | K.       | Hours             | y 5.              |       | Hours | Hours | Hours | tch      |             |   |           |    | 4 |
| /10/2013                 | Tuesday                |                             |                   | 0.5                     |              |                 | 4.9                      |                      | 0.5     |   | 1        | 4                 | 8                 |       |       |       |       |          |             | road brushing, firewatch                                  |           |    |   |
| /11/2013<br>/12/2013     | Wednesday<br>Thursday  | 2.8                         |                   | 6.3                     |              |                 |                          |                      |         |   | 1 1      | 3.0               | 8.0               |       |       |       |       | 3.5      |             | road brushing, firewatch<br>set out signs, out culvert, f | irou atch |    |   |
| /13/2013                 | Friday                 | 4.6                         |                   |                         |              |                 |                          |                      |         |   | 2.0      | 0.0               | 6.0               |       |       |       |       | 0.0      |             | set out signs, road brushin                               |           |    |   |
| /14/2013<br>/15/2013     | Saturday               |                             |                   |                         |              |                 |                          |                      |         |   |          |                   |                   |       |       |       |       |          |             |   |           |    |   |
|                          | Sunday<br>9/9-9/15/13  | 7.4                         | n                 | 6.8                     | 0            | 0               | 4.9                      | 0                    | 0.5     | 0   | 5.0      | 7                 | 22                | n     | 0     | n     | 0     | 3.5      | 37.5        |   |           |    |   |
| 16/2013                  | Monday                 | 8                           | 8                 | 0.0                     |              |                 |                          |                      | 0.0     |   | 1        |                   | 8                 |       |       |       |       | 0.0      |             | saw work and firewatch                                    |           |    |   |
| 17/2013                  | Tuesday                | 8                           | 8                 |                         |              |                 |                          |                      | 8       |   | 1        |                   |                   |       |       |       |       |          |             | firewatch   |           |    |   |
| 18/2013<br>19/2013       | Wednesday<br>Thursday  | 7                           | 7                 | 1.5                     | 0.5          | 13.5            |                          |                      | 8       |   | 1        |                   |                   | 1     |       |       |       |          |             | firewatch<br>firewatch                                    |           |    |   |
| 20/2013                  | Friday                 | 8                           | 8                 |                         | 0.0          | 16              |                          |                      |         |   |          |                   |                   | i     |       |       |       |          |             | firewatch   |           |    |   |
| 21/2013                  | Saturday               |                             |                   |                         |              |                 |                          |                      |         |   |          |                   |                   |       |       |       |       |          |             |   |           |    |   |
| 22/2013<br>du Total: \$  | Sunday<br>9/16-9/22/1  | 38                          | 38                | 2.5                     | 0.5          | 29.5            | 0                        | 0                    | 16      | 0   | 3.0      | 0                 | 8                 | 2     | 0     | 0     | 0     | 0        | 13.0        |   |           |    |   |
| 23/2013                  | Monday                 | 7                           | 7                 | 7                       |              | 10.5            |                          |                      |         |   |          |                   |                   | 1     |       |       |       |          |             | labor   |           |    | П |
| 24/2013                  | Tuesday                | 7.5                         | 1 1               | 3                       |              | 1               |                          | 8                    |         |   | 7        |                   | 2                 | 1     |       |       |       |          |             | saw, firewatch  |           |    |   |
| 25/2013<br>26/2013       | Wednesday<br>Thursday  | 5<br>9.5                    | 4.5<br>9          | 0.5                     |              | 18              |                          | 4<br>10              |         |   | 5.5<br>2 | 0.5               | 8                 |       |       |       |       |          |             | out trees<br>out trees                                    |           |    |   |
| 27/2013                  | Friday                 | 6                           | 9.5               | 4                       |              | 15              |                          | 12                   |         |   |          |                   |                   |       |       |       |       |          |             |   |           |    |   |
| 28/2013                  | Saturday               |                             |                   |                         |              |                 |                          |                      |         |   |          |                   |                   |       |       |       |       |          |             |   |           |    |   |
| 29/2013<br>dy Total: 9   | Sunday<br>9/23-9/29/1  | ı 35                        | 31                | 14.5                    | 0            | 44.5            | 0                        | 34                   |         | 0   | 14.5     | 0.5               | 10                | 2     | 0     | 0     | 0     | 0        | 27.0        |   |           |    |   |
| 30/2013                  | Monday                 |                             |                   |                         |              |                 |                          |                      |         |   |          |                   |                   |       |       |       |       |          |             |   |           |    |   |
| 0/1/2013<br>0/2/2013     | Tuesday                |                             |                   |                         | -            |                 |                          |                      |         |   |          |                   |                   |       |       |       |       |          |             |   |           |    |   |
| 0/3/2013                 | Wednesday<br>Thursday  |                             |                   |                         |              |                 |                          |                      |         |   |          |                   |                   |       |       |       |       |          |             |   |           |    |   |
| 0/4/2013                 | Friday                 |                             |                   |                         |              |                 |                          |                      |         |   |          |                   |                   |       |       |       |       |          |             |   |           |    |   |
| 0/5/2013                 | Saturday               |                             |                   |                         |              |                 |                          |                      |         |   |          |                   |                   |       |       |       |       |          |             |   |           |    |   |
| 0/6/2013<br>klu Total: 5 | Sunday<br>9/30-10/6/1  | 0                           | 0                 | 0                       | 0            | 0               | 0                        | 0                    |         | 0   | 0.0      | 0                 | 0                 | 0     | 0     | 0     | 0     | 0        | 0.0         |   |           |    |   |
| 77/2013                  | Monday                 | 8                           | 8                 | 1.5                     |              | 14.5            |                          |                      |         |   |          |                   |                   |       |       |       |       |          |             |   |           |    | 1 |
| )/8/2013<br>)/9/2013     | Tuesday                | 8.5                         | 8                 | 2                       |              | 14              |                          |                      |         |   |          | 0.5               |                   |       |       |       |       |          |             |   |           |    |   |
| //9/2013<br>/10/2013     | Wednesday<br>Thursday  | 8.5<br>8                    |                   |                         | -            | 3               |                          |                      |         |   |          |                   | 5.5<br>4.5        |       |       |       |       |          |             |   |           |    |   |
| 7/11/2013                | Friday                 | 8                           |                   | 5                       |              |                 |                          |                      |         |   |          |                   | 3                 |       |       |       |       |          |             |   |           |    |   |
| V12/2013<br>V13/2013     | Saturday<br>Sunday     |                             |                   |                         |              |                 |                          |                      |         |   |          |                   |                   |       |       |       |       |          |             |   |           |    |   |
|                          | Sunday<br>10/7-10/13/1 | I 41                        | 16                | 8.5                     | 0            | 31.5            | 0                        | 0                    |         | 0   | 0.0      | 0.5               | 13                | 0     | 0     | 0     | 0     | 0        | 13.5        |   |           |    |   |
| /14/2013                 | Monday                 | 8                           | 7                 | 4                       |              | 1.5             |                          |                      |         |   |          |                   |                   |       |       |       |       |          |             |   |           |    | 1 |
| /15/2013<br>/16/2013     | Tuesday<br>Wednesday   | 10<br>10                    | 4.5<br>10         | 3                       |              |                 |                          |                      |         |   | 1        |                   |                   |       |       |       |       |          |             |   |           |    |   |
| /17/2013                 | Thursday               | 9                           | 6                 |                         |              |                 |                          |                      |         |   | 1        |                   |                   |       |       |       |       |          |             |   |           |    |   |
| /18/2013                 | Friday                 |                             |                   |                         |              |                 |                          |                      |         |   |          |                   |                   |       |       |       |       |          |             |   |           |    |   |
| /19/2013<br>J20/2013     | Saturday               |                             |                   |                         |              |                 |                          |                      |         |   |          |                   |                   |       |       |       |       |          |             |   |           |    |   |
| /20/2013<br>ly Total: 10 | Sunday<br>0/14-10/20/  | 37                          | 27.5              | 7                       | 0            | 1.5             | 0                        | 0                    |         | 0   | 2.0      | 0                 | 0                 | 0     | 0     | 0     | 0     | 0        | 2.0         |   |           |    |   |
| V21/2013                 | Monday                 | 8.5                         |                   |                         |              |                 |                          |                      |         |   | 0.5      |                   |                   |       |       |       |       |          |             |   |           |    | 1 |
| /22/2013<br>/23/2013     | Tuesday<br>Wednesday   | 9                           |                   | 4                       | -            | 16.5            |                          |                      |         |   | 1 2      | 1                 | 2                 |       |       |       |       |          |             |   |           |    |   |
| 123/2013                 | Wednesday<br>Thursday  | 5                           | 9                 | 4                       |              | 16.5            |                          |                      |         |   | 1        |                   | 0.5               | 1     |       |       |       |          |             |   |           |    |   |
| /25/2013                 | Friday                 |                             |                   |                         |              |                 |                          |                      |         |   |          |                   |                   |       |       |       |       |          |             |   |           |    |   |
| 126/2013                 | Saturday               |                             |                   |                         |              |                 |                          |                      |         |   |          |                   |                   |       |       |       |       |          |             |   |           |    |   |
| 27/2013<br>v Total: 10   | Sunday<br>0/21-10/28/  | 28.5                        | 17                | 8                       | 0            | 34.5            | 0                        | 0                    |         | 0   | 4.5      | 1                 | 2.5               | 1     | 0     | 0     | 0     | 0        | 9.0         |   |           |    |   |
| 28/2013                  | Monday                 | 3                           |                   |                         |              |                 |                          |                      |         |   | 0.5      |                   | 3                 |       |       |       |       |          |             |   |           |    | 1 |



- Inconsistent Data quality
- Data completeness
- Lack of consistency between observers
- Information transfer
- Data summary



 Development of a standardized data capture platform with a relational database

## iPad 5

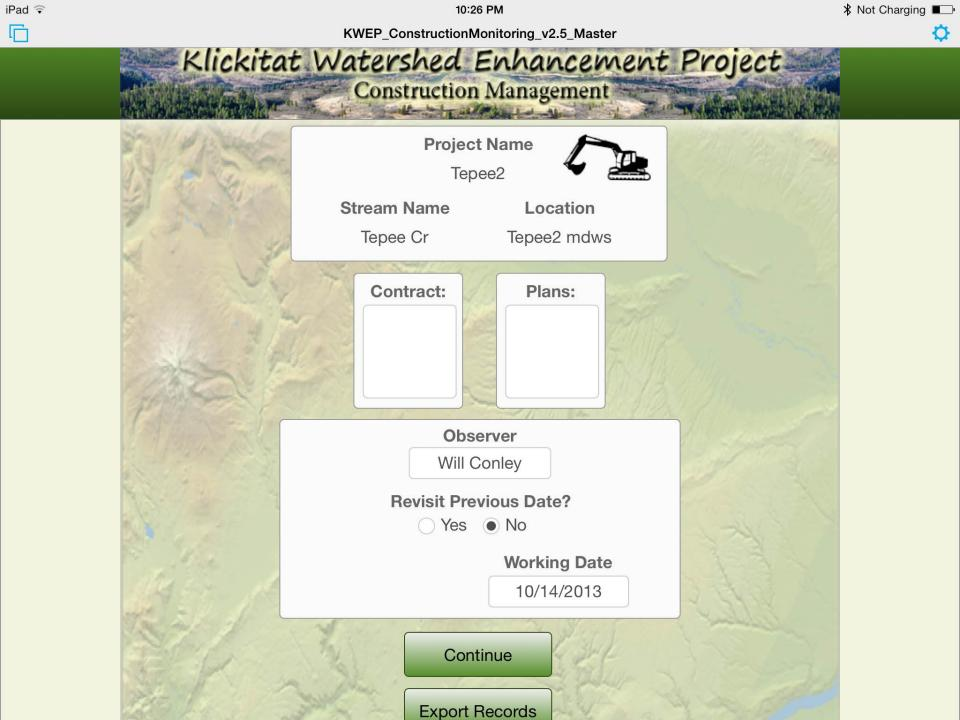




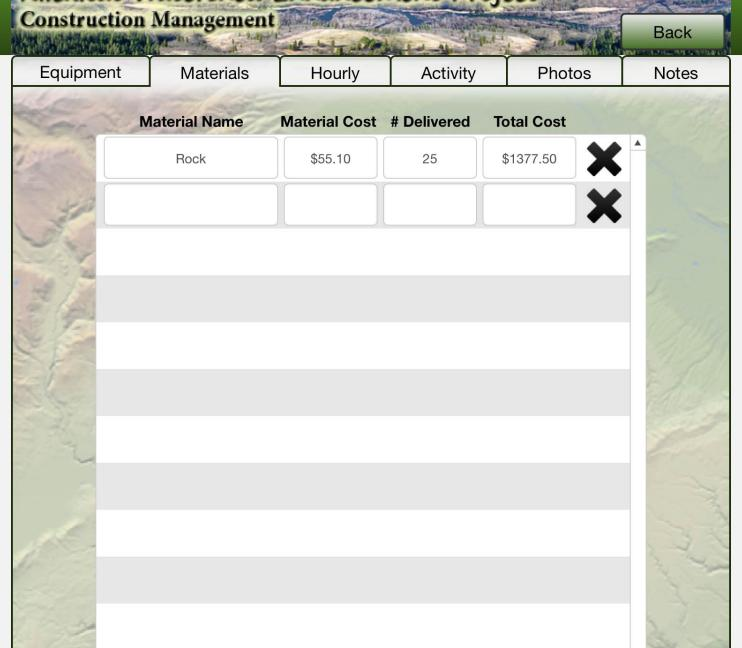
FileMaker Pro/Go



**LifeProof nuud Case** 







 $KWEP\_Construction Monitoring\_v2.5\_Master$ 



# Klickitat Watershed Enhancement Project Construction Management

Back

### Tepee2

| Pay Item      | Hours Used | Unit Cost | Total Cost |  |
|---------------|------------|-----------|------------|--|
| Kenworth Dump | 4          | \$115     | \$460      |  |
|               |            | \$        | \$         |  |
| 735           | 1.5        | \$        | \$         |  |
| LS-4300       | 14         | \$155.00  | \$2170     |  |
| 210           | 10         | \$140.00  | \$1400     |  |
|               |            | \$        | \$         |  |
| D4H           | 7.5        | \$120.00  | \$900      |  |
| -             | <b>6</b>   | \$        | \$         |  |
|               |            | \$        | \$         |  |
|               | EO         | \$        | \$         |  |
|               |            | \$        | \$         |  |
|               |            | \$        | \$         |  |
|               |            | \$        | \$         |  |

Total Equipment Cost for the project:

\$4930

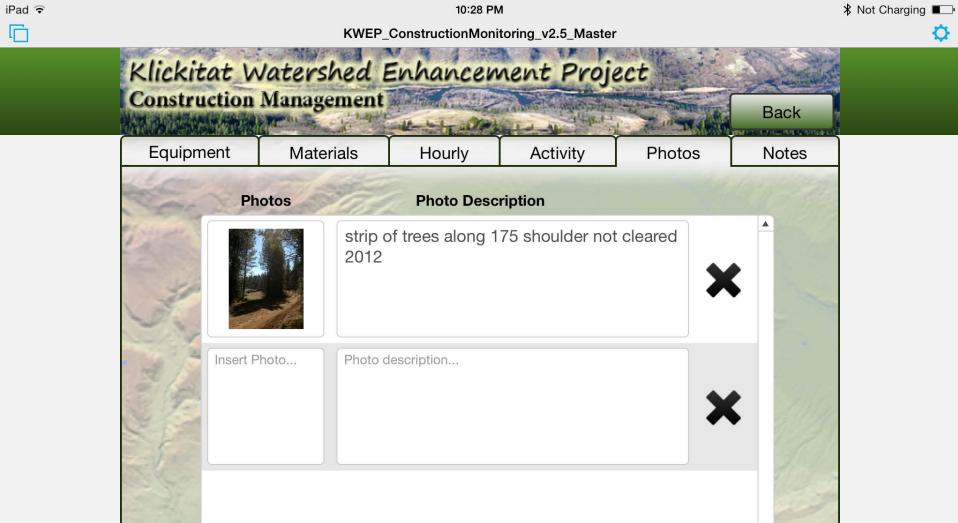


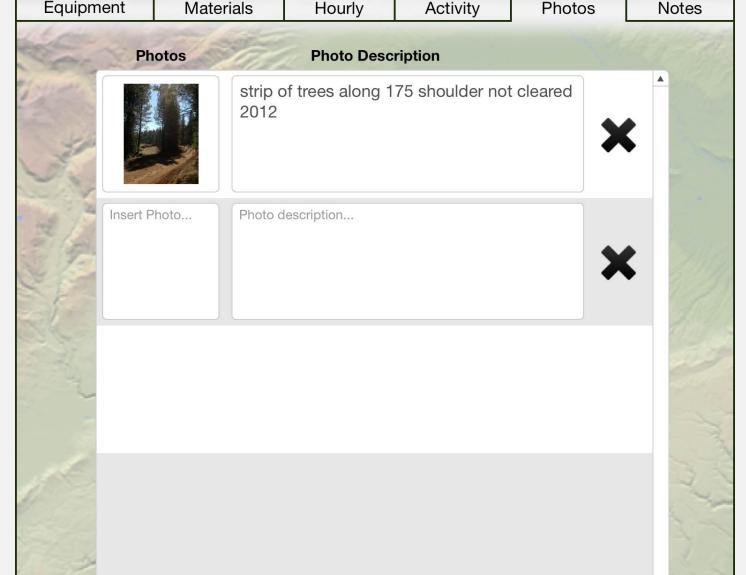


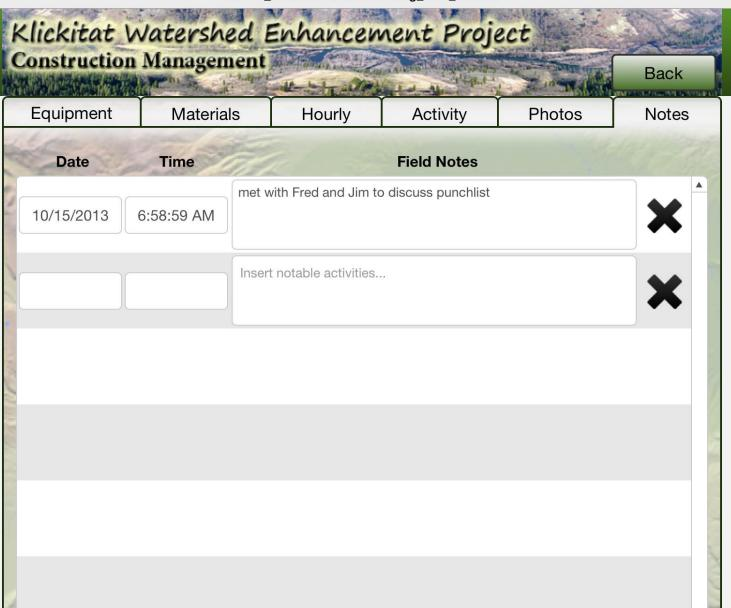
## Klickitat Watershed Enhancement Project **Construction Management**

Back

| Equipment | Materials | Hourly | Activity             | Photos          | Notes       |
|-----------|-----------|--------|----------------------|-----------------|-------------|
| Date      | Locatio   | n      | Activity             | Activity Status |             |
| 9/12/2013 | upper     |        | culverts             | Completed       | X           |
| 9/18/2013 |           |        | Erosion Control      | In-Progress     | ×           |
| 9/13/2013 |           |        | LWD collection       | In-Progress     | ×           |
| 9/12/2013 |           |        | Revegetation         | Completed       | X<br>X<br>X |
| 9/23/2013 |           | sla    | sh piling & hauling; | In-Progress     | ×           |
|           |           |        |                      |                 | ×           |
|           |           |        |                      |                 |             |
|           |           |        |                      |                 |             |
|           |           |        |                      |                 |             |
|           |           |        |                      |                 |             |
|           |           |        |                      |                 |             |







## Conclusions


Field testing conducted in 2013 demonstrated that the application was effective at:

- Streamlining information transfer between staff
- Real-time monitoring of project costs
- Field-design and as-built documentation

Reduced uncertainty!

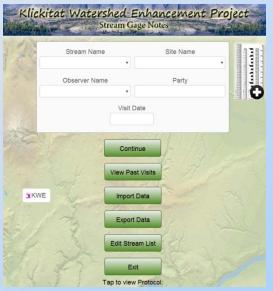


## Unexamined project is not worth doing....



## **Next Steps**

- Full implementation of software application during 2014 construction season
  - Further revisions to Application (as necessary)
- Implementation of Stream Gage application



Continuation of efforts to balance workload with capacity

## Acknowledgements



#### **EcoTech Solutions**







## Questions.....

