

Spring Chinook and Steelhead Adult Monitoring in the Klickitat subbasin

- Redd counts (spawner surveys)
 - Rafting and wading surveys
 - GPS locations recorded for redds
 - Biological data collected from carcasses
- Run Reconstruction (Harvest + Escapement)
 - Relies on redd counts for natural escapement
- Mark-recapture population estimates
 - Floy-tagged at Lyle Falls adult trap
 - Recaptured at Klickitat Hatchery (Spring Chinook) or by anglers (steelhead)
 - Peterson estimate





Lyle Falls Fishway and Adult Trap





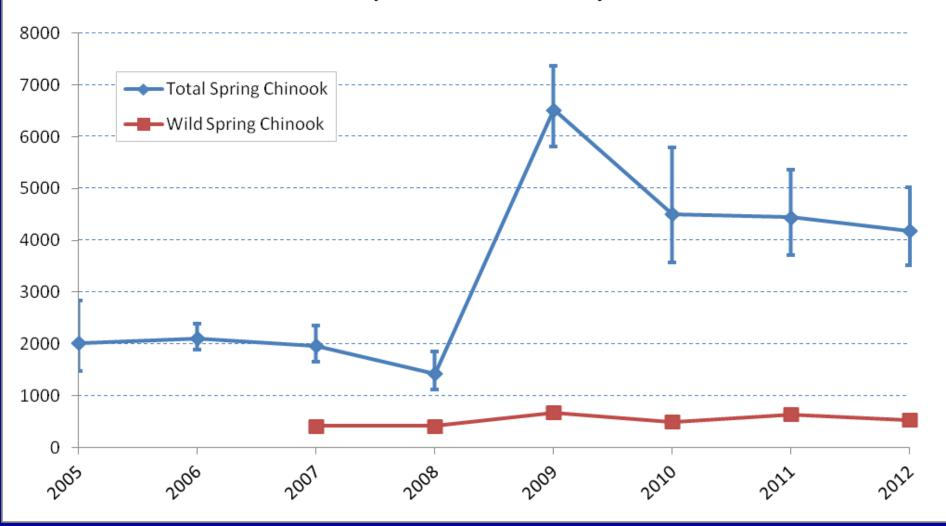






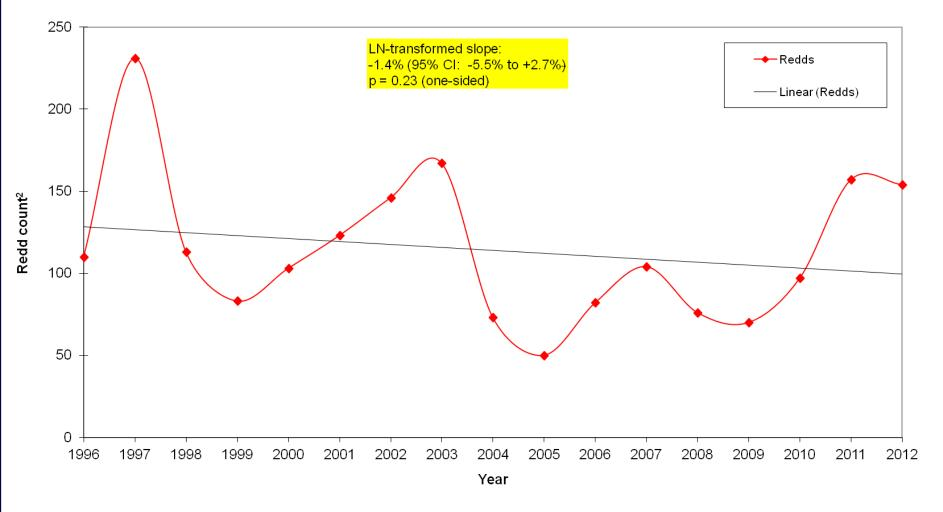
Klickitat Spring Chinook run size

Mark-recapture estimates at Lyle Falls



Wild Spring Chinook average: ~530 Hatchery Spring Chinook average: ~3300 includes Jacks: ~10-22%

Klickitat Spring Chinook Redd Counts 1996-20121



- 1 1996-2009 time period selected for consistency in geographic area coverage during redd surveys
- 2 Total redd counts minus hatchery adult releases above Castile

Spring Chinook Hatchery carcasses on spawning grounds:

Year	Ad-clipped	Ad-present	% Ad-clipped	
2007	6	10	38%	
2008	2	4	33%	
2009	1	8	11%	
2010	4	3	57%	
2011	11	7	61%	
2012	4	3	57%	
		Avg.	43%	

Small samples sizes of carcasses

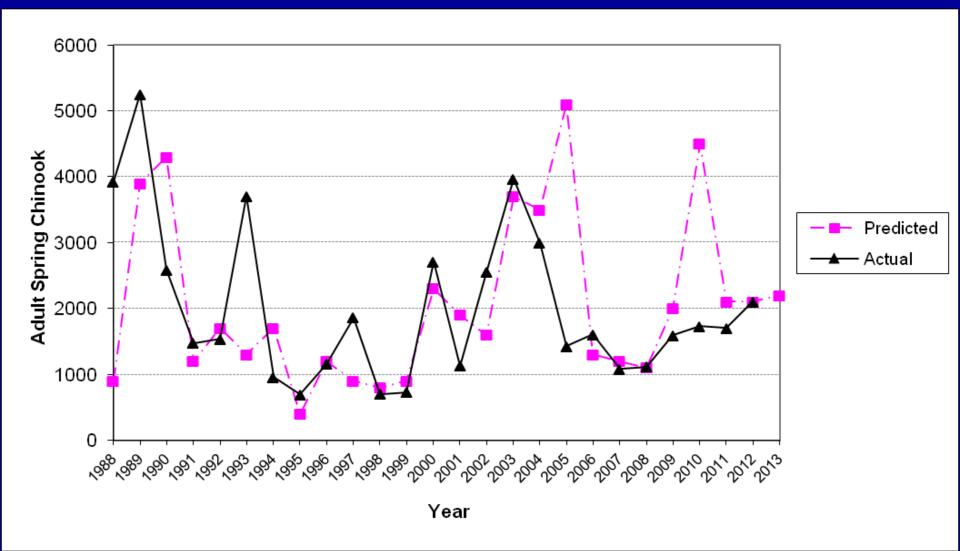
- Due to low fish numbers and river conditions
- But does suggest significant Hatchery-origin percentage

Preliminary Radio Telemetry Result:

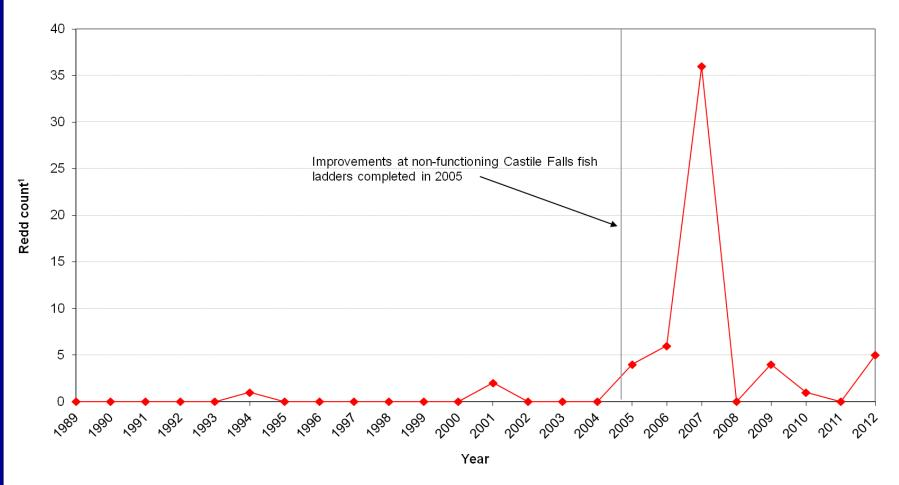
- 15% of Hspchk likely spawned in wild
 - % could be higher due to regurgitated tags



Spring Chinook Forecasts and Actual Adult Returns (Run Reconstruction method)



Klickitat Spring Chinook Redd Counts above Castile Falls, 1989-2012



^{1 -} Total redd counts minus hatchery adult releases above Castile

Castile Falls Fishway and Monitoring Facility



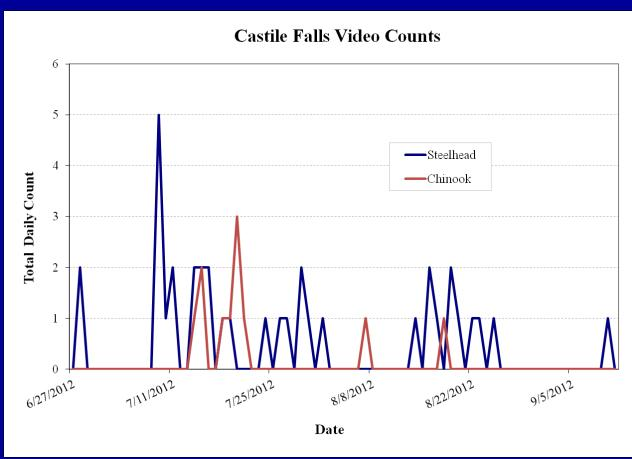




Castile Falls Video Monitoring 2012

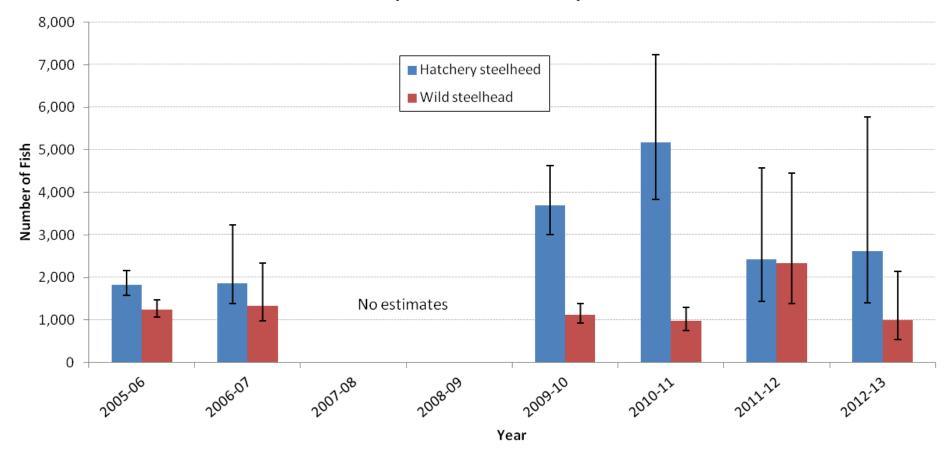
Totals (June 28 – Sept 10):

- 11 Wild Spring Chinook
- 29 Wild steelhead
- 7 Hatchery steelhead?
 - Recent lighting improvements may increase adipose fin visibility
- Indicates more steelhead, fewer Chinook than assumed in previous DIDSON sonar counts



Klickitat summer steelhead run size

Mark-recapture estimates at Lyle Falls



Total Wild Steelhead (summer and winter): average 1600 fish, range of ~1100-2430

Preliminary Steelhead Genetic Stock Identification assignments Lyle Falls adult trap, 2007-2011

	Natural-origin			Hatchery-origin		
	Avg.	Min	Max	Avg.	Min	Max
Klickitat	69.6%	62.5%	78.6%	2.6%	0.0%	5.7%
Skamania	5.1%	1.4%	9.4%	67.0%	48.8%	83.1%
Snake R	11.7%	4.9%	21.7%	26.5%	13.5%	46.5%
Lower_Col	1.1%	0.0%	2.4%	0.0%	0.0%	0.0%
Mid_Col	8.2%	4.8%	12.1%	3.2%	1.1%	5.7%
Yakima	1.3%	0.0%	4.8%	0.0%	0.0%	0.0%
Upper_Col	3.0%	0.0%	6.5%	0.8%	0.0%	3.8%
All Non-Klick	25.2%	9.7%	47.4%	30.4%	14.6%	55.9%

Acknowledgements

Mike Babcock
Sandy Pinkham
Rodger Begay
Jeremy Takala
Jacob Richards
Nicolas Romero

Bennie Martinez
Scott Spino
Shane Keep
Jerod Bartholomew

Jason Rau
Marilyn Scott

Klickitat Hatchery staff

Castile video counts

Jeff Trammell

Flo Wallahee

Winna Switzler

Genetic data